

	NAME	DATE
DRAWN	NjM	8/6/21
CHECKED		
ENG APPR.		

TEMPLATE WBGSA8.5x36TTA FLOORPLAN

inTech Trailers

PROPRIETARY AND CONFIDENTIAL

THE INFORMATION CONTRIBUTION IS THE SOLE PROPERTY OF INTECH TRAILERS. ANY REPRODUCTION IN PART OR AS A WHOLE WITHOUT THE WRITTEN PERMISSION OF INTECH TRAILERS IS PROHIBITED.

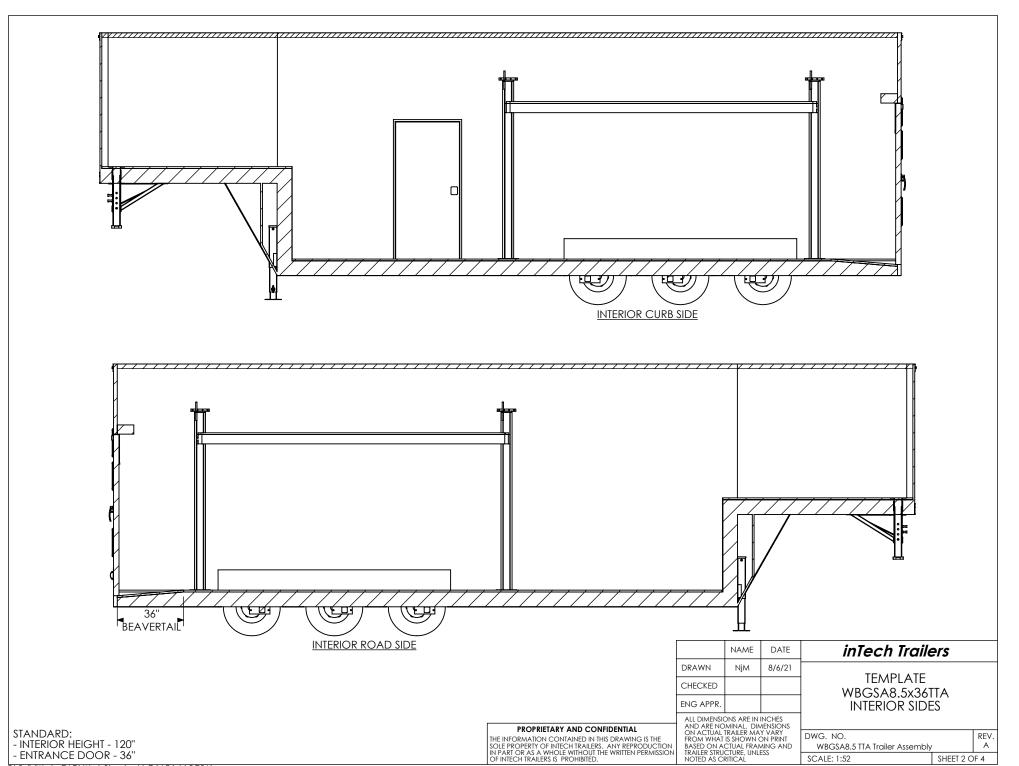
ALL DIMENSIONS ARE IN INCHES AND ARE NOMINAL. DIMENSIONS ON ACTUAL TRAILER MAY VARY FROM WHAT IS SHOWN ON PRINT BASED ON ACTUAL FRAMING AND TRAILER STRUCTURE. UNLESS NOTED AS CRITICAL

 DWG. NO.
 REV.

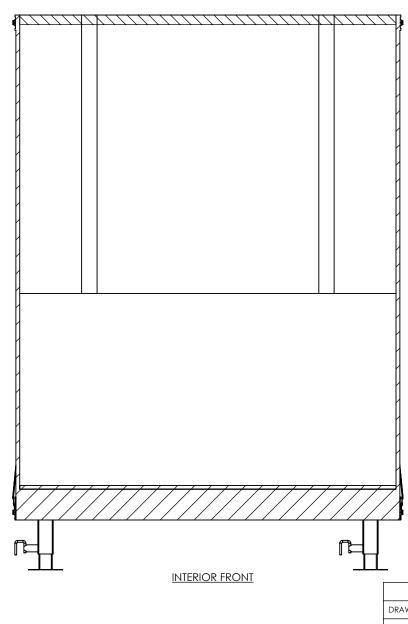
 WBGSA8.5 TTA Trailer Assembly
 A

 SCALE: 1:48
 SHEET 1 OF 4

 $GRID = 12" \times 12"$ 



T:\SolidWorks CAD\Work Standards\Grid Prints\BGSA\



#### PROPRIETARY AND CONFIDENTIAL

THE INFORMATION CONTAINED IN THIS DRAWING IS THE SOLE PROPERTY OF INTECH TRAILERS. ANY REPRODUCTION IN PART OR AS A WHOLE WITHOUT THE WRITTEN PERMISSION OF INTECH TRAILERS IS PROHIBITED.

## NAME DATE DRAWN NjM 8/6/21 CHECKED ENG APPR.

ALL DIMENSIONS ARE IN INCHES AND ARE NOMINAL. DIMENSIONS ON ACTUAL TRAILER MAY VARY FROM WHAIT IS SHOWN ON PRINT BASED ON ACTUAL FRAMING AND TRAILER STRUCTURE. UNLESS NOTED AS CRITICAL

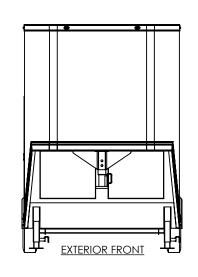
### TEMPLATE WBGSA8.5x36TTA

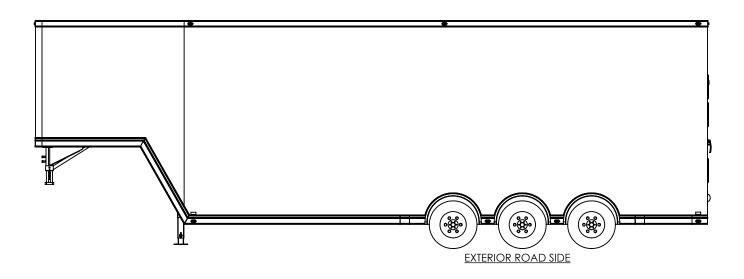
INTERIOR FRONT

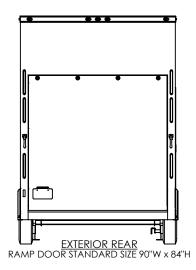
 DWG. NO.
 REV.

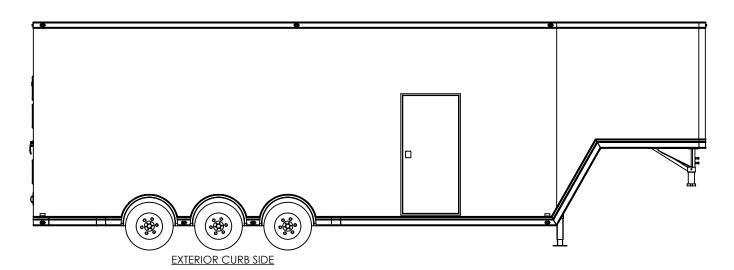
 WBGSA8.5 TTA Trailer Assembly
 A

 SCALE: 1:25
 SHEET 3 OF 4









### PROPRIETARY AND CONFIDENTIAL

THE INFORMATION CONTAINED IN THIS DRAWING IS THE SOLE PROPERTY OF INTECH TRAILERS. ANY REPRODUCTION IN PART OR AS A WHOLE WITHOUT THE WRITTEN PERMISSION OF INTECH TRAILERS IS PROHIBITED.

	NAME	DATE	
DRAWN	NjM	8/6/21	r
CHECKED			
ENG APPR.			

ALL DIMENSIONS ARE IN INCHES AND ARE NOMINAL. DIMENSIONS ON ACTUAL TRAILER MAY VARY FROM WHAT IS SHOWN ON PRINT BASED ON ACTUAL FRAMING AND TRAILER STRUCTURE. UNLESS NOTED AS CRITICAL

# TEMPLATE WBGSA8.5x36TTA EXTERIOR SIDES

DWG. NO.

WBG\$A8.5 TTA Trailer Assembly

SCALE: 1:62

SHEET 4 OF 4